Cambridge International AS & A Level

CANDIDATE NAME					
CENTRE NUMBER			CANDIDATE NUMBER		

PHYSICS 9702/35

Paper 3 Advanced Practical Skills 1

May/June 2020

2 hours

You must answer on the question paper.

You will need: The materials and apparatus listed in the confidential instructions

INSTRUCTIONS

- Answer all questions.
- Use a black or dark blue pen. You may use an HB pencil for any diagrams or graphs.
- Write your name, centre number and candidate number in the boxes at the top of the page.
- Write your answer to each question in the space provided.
- Do **not** use an erasable pen or correction fluid.
- Do not write on any bar codes.
- You will be allowed to work with the apparatus for a maximum of 1 hour for each question.
- You should record all your observations in the spaces provided in the question paper as soon as these observations are made.
- You may use a calculator.
- You should show all your working and use appropriate units.

INFORMATION

- The total mark for this paper is 40.
- The number of marks for each question or part question is shown in brackets [].

For Examiner's Use			
1			
2			
Total			

This document has 12 pages. Blank pages are indicated.

You may not need to use all of the materials provided.

- 1 In this experiment, you will investigate the motion of a spring and a mass.
 - (a) Set up the apparatus as shown in Fig. 1.1.

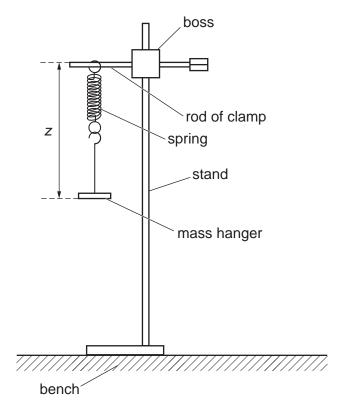


Fig. 1.1

• The distance between the top of the rod of the clamp and the bottom of the mass hanger is z, as shown in Fig. 1.1.

Measure and record z.

z =

- Add mass m to the mass hanger where $m = 0.300 \,\mathrm{kg}$. Gently lower the mass to stretch the spring.
- Record the total **added** mass *m* (do not include the mass of the hanger).

 $m = \dots kg$

- Pull the bottom of the mass hanger **horizontally** through a short distance.
- Release the mass hanger. The mass hanger and masses will oscillate as shown in Fig. 1.2.

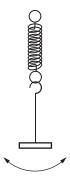


Fig. 1.2


• Determine the period *T* of these oscillations.

<i>T</i> =	 S
	[1]

(b) By changing the total mass added to the mass hanger, vary m. Measure T and repeat until you have six sets of values of m and T. Include your values from **(a)**. Do **not** use m = 0.

Record your results in a table. Include values of $\frac{T^2}{m}$ and $\frac{1}{m}$ in your table.

- (c) (i) Plot a graph of $\frac{T^2}{m}$ on the *y*-axis against $\frac{1}{m}$ on the *x*-axis. [3]
 - (ii) Draw the straight line of best fit. [1]
 - (iii) Determine the gradient and y-intercept of this line.



(d) It is suggested that the quantities T and m are related by the equation

$$\frac{T^2}{m} = \frac{A}{m} + B$$

where A and B are constants.

Using your answers in **(c)(iii)**, determine the values of *A* and *B*. Give appropriate units.

A =

B =[2]

(e) A student repeats the experiment using two springs in series, as shown in Fig. 1.3.

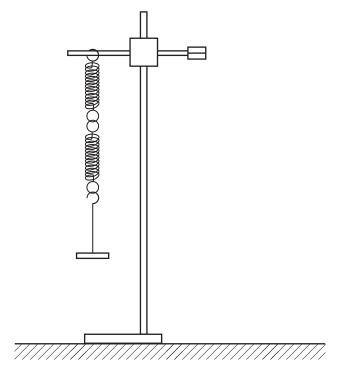


Fig. 1.3

Using two springs connected in series halves the value of the spring constant of the system.

Theory suggests that A is proportional to z and that B is inversely proportional to the spring constant of the system.

For this experiment, draw a second line on the graph to show the expected results. Label this line W.

[1]

[Total: 20]

You may not need to use all of the materials provided.

- 2 In this experiment, you will investigate a potential divider circuit.
 - (a) (i) Connect the voltmeter across the cell as shown in Fig. 2.1.

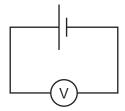


Fig. 2.1

•	The reading on the voltmeter is the electromotive force (e.m.f.) <i>E</i> of the cell.
	Record E.

• Measure and record the diameter *d* of wire A.

(ii) Calculate Ed^2 .

$$Ed^2 = \dots [1]$$

(iii) Justify the number of significant figures that you have given for your value of Ed^2 .

- (b) (i) You have been provided with a wooden strip with some wire connected between two nails.
 - Set up the circuit shown in Fig. 2.2.

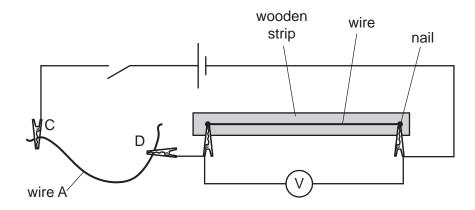


Fig. 2.2

C and D are crocodile clips.

Place the clips on wire A so that the length *L* of wire between C and D is equal to the length of wire between the two nails.

Measure and record L.

$$L = \dots$$
 [1]

(ii) Estimate the percentage uncertainty in your value of *L*. Show your working.

(c)	•	Close the switch.		
	•	Record the voltmeter reading V.		
			V =	
	•	Open the switch.		
	•	Remove the wire between C and D.		[1
(d)	•	Measure and record the diameter d of wir	e B.	-
			d =	
	•	Calculate <i>Ed</i> ² .		
			E 12	
	•	Connect length L of wire B between C and	$Ed^2 =$ d D and repeat (c) .	
			V =	 [3

/ - \	It is a summare to a	d (d	and a Characteria	L = (= =	\	.1:-
(e)	It is suggested	that the	relationship	between	v, \succeq and	a is

$$\frac{1}{V} = \frac{k}{Ed^2} + \frac{1}{E}$$

where k is a constant.

((i)	Using your	data.	calculate	two	values	of k
۸	\- <i>\</i>	Coming your	aata,	daidaiato		Valaco	01 / 1

first value of
$$k = \dots$$
 second value of $k = \dots$ [1]

(ii) Explain whether your results support the suggested relationship.

(f) Theory suggests that

$$k = D^2$$

where *D* is the diameter of the wire on the wooden strip.

Use your second value of *k* to calculate a value for *D*.

(g)	(i)	Describe four sources of uncertainty or limitations of the procedure for this experiment.
		1
		2
		3
		4
		[4]
((ii)	Describe four improvements that could be made to this experiment. You may suggest the use of other apparatus or different procedures.
		1
		2
		3
		4
		[4]

[Total: 20]

12

BLANK PAGE

Permission to reproduce items where third-party owned material protected by copyright is included has been sought and cleared where possible. Every reasonable effort has been made by the publisher (UCLES) to trace copyright holders, but if any items requiring clearance have unwittingly been included, the publisher will be pleased to make amends at the earliest possible opportunity.

To avoid the issue of disclosure of answer-related information to candidates, all copyright acknowledgements are reproduced online in the Cambridge Assessment International Education Copyright Acknowledgements Booklet. This is produced for each series of examinations and is freely available to download at www.cambridgeinternational.org after the live examination series.

Cambridge Assessment International Education is part of the Cambridge Assessment Group. Cambridge Assessment is the brand name of the University of Cambridge Local Examinations Syndicate (UCLES), which itself is a department of the University of Cambridge.